# बहुतक दिला दुन्तक तुन्ता

### Maratha Vidya Prasarak Samaj's

### ARTS & COMMERCE COLLEGE, VADNER BHAIRAV

Tal. Chandwad, Dist. Nashik, Pin – 423111

Affiliated to S.P.Pune University, Pune

(ID No-PU/NS/AC/142/2009)

ISO 9001: 2015 Certified

Website - www.vadnercollege.ac.in E- Mail - iqac.vadnercollege@gmail.com

- 1.4.1 Institution obtains feedback on the syllabus and its transaction at the institution from the following stakeholders
  - 1) Students 2) Teachers 3) Employers 4) Alumni

### **Options:**

- A. All of the above
- B. Any 3 of the above
- C. Any 2 of the above
- D. Any 1 of the above
- E. None of the above

Online feedback form: https://vadnercollege.ac.in/student-corner/feedback/

Feedback report analysis: <a href="https://vadnercollege.ac.in/iqac/feedback-analysis/">https://vadnercollege.ac.in/iqac/feedback-analysis/</a>

Action Taken Report: https://vadnercollege.ac.in/action-taken-report/

### Year wise feedback analysis report

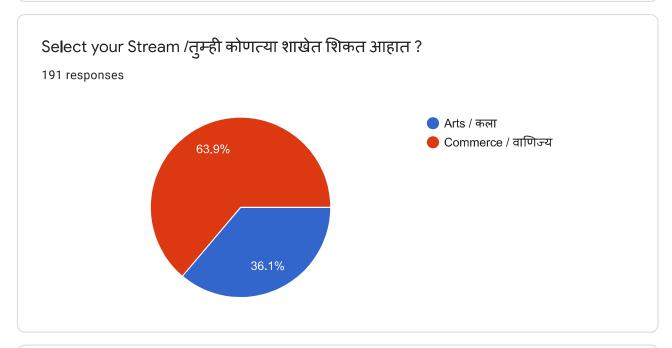
Report of Analysis of Feedback on Curriculum Collected From Different Stakeholders

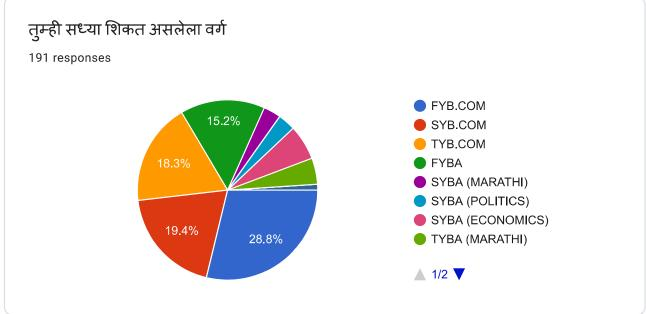
Academic Year: 2019-2020

# Student's Feedback on Curriculum (अभ्यासक्रम बाबतचा अभिप्राय)

191 responses

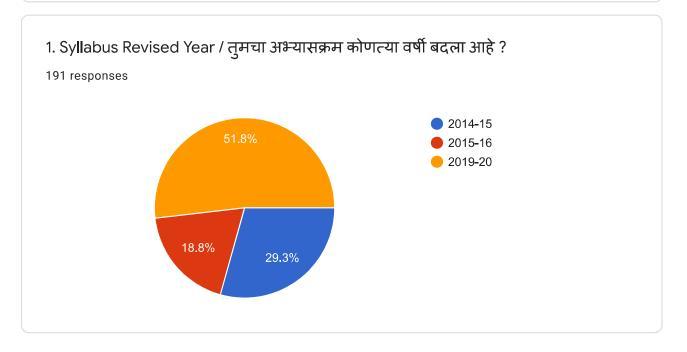
**Publish analytics** 



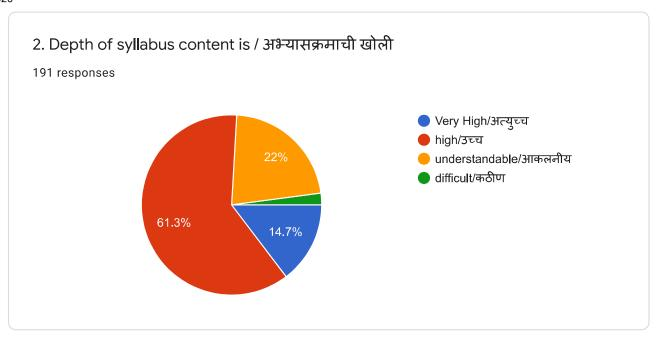


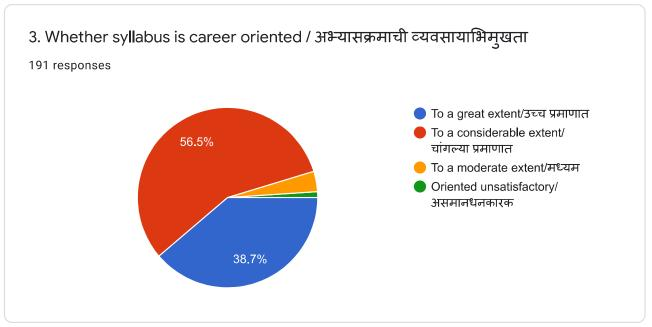


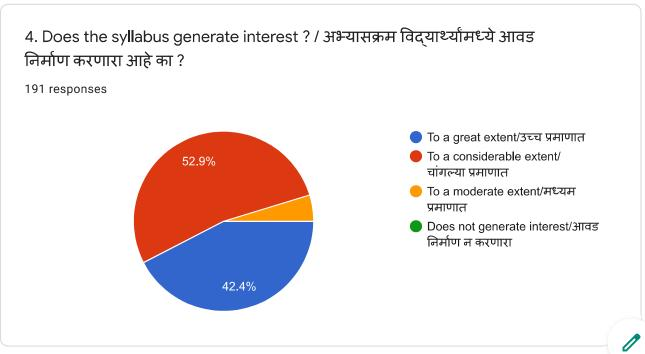
Today's Date आजः 191 responses	वी तारीख
Jul 1999	7 23
Sep 1999	7
Nov 2000	10
Jun 2019	9 3
Feb 2020	1
Mar 2020	6
Jun 2020	1 53 2 29 3 5 4 3 5 15 6 7 8 9 26 10 25 11 5 12 13 14 8 16 2 18 19
Jul 2020	1 3
Sep 2020	6

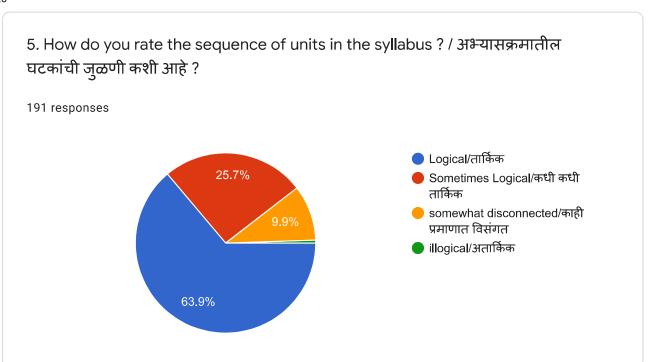


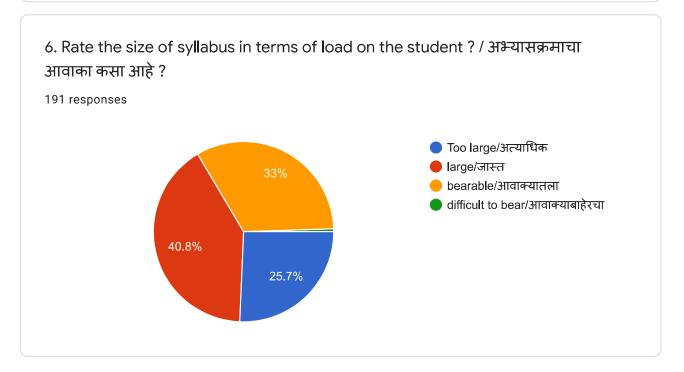




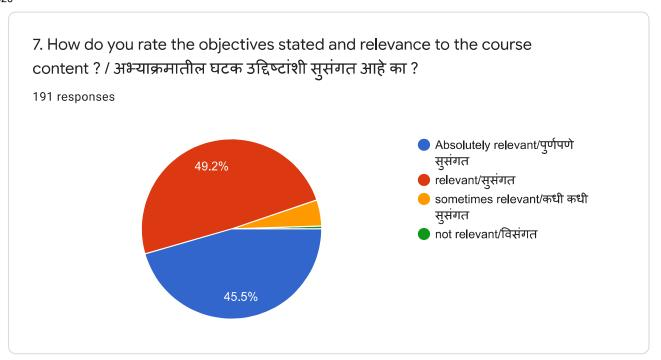


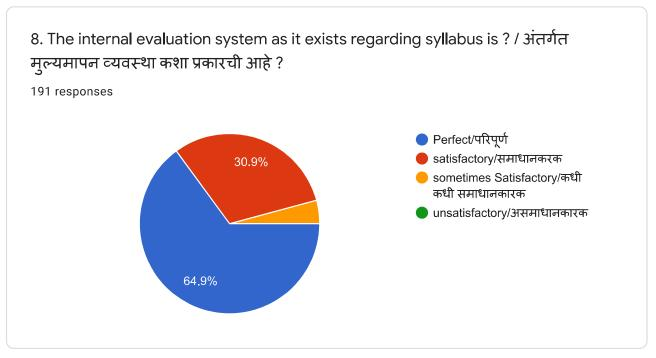




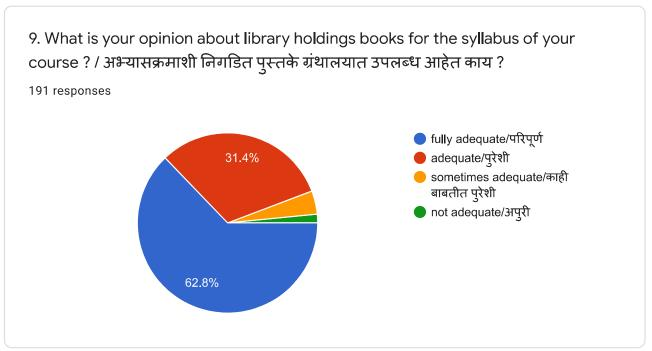


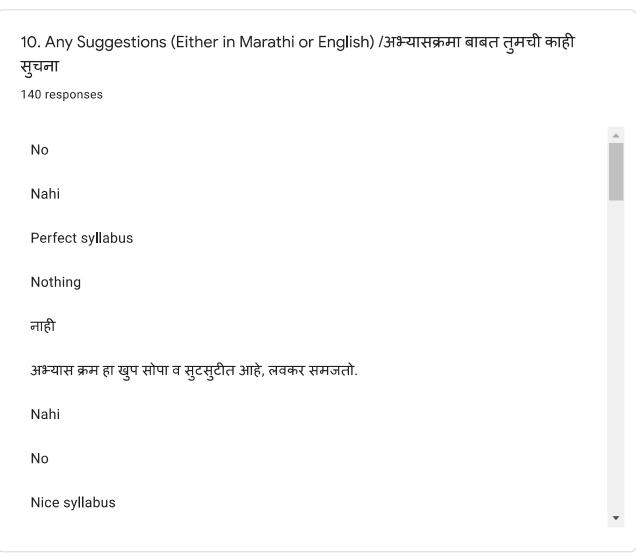










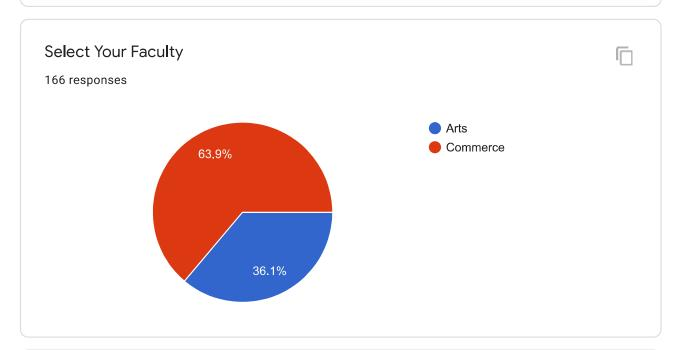


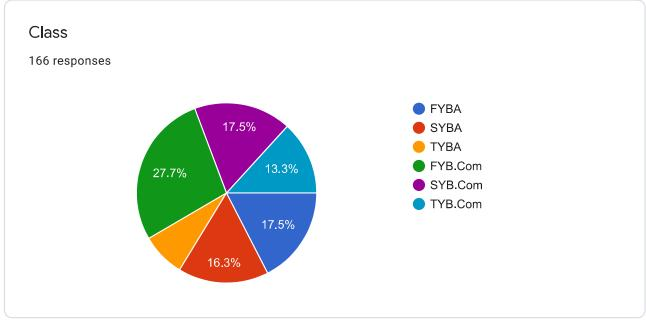


# Feedback About College

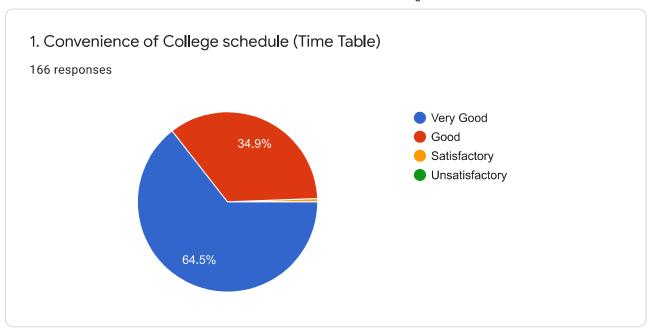
166 responses

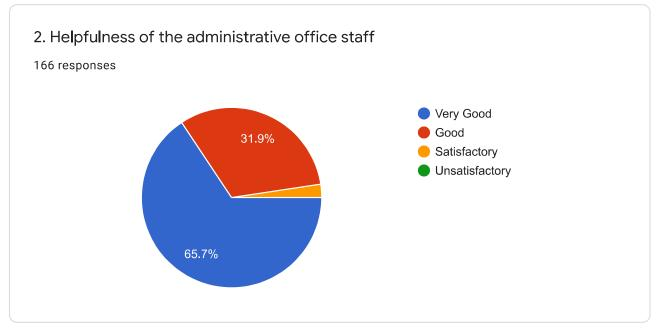
**Publish analytics** 

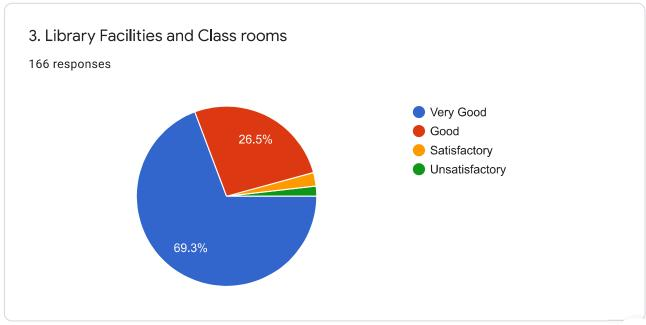




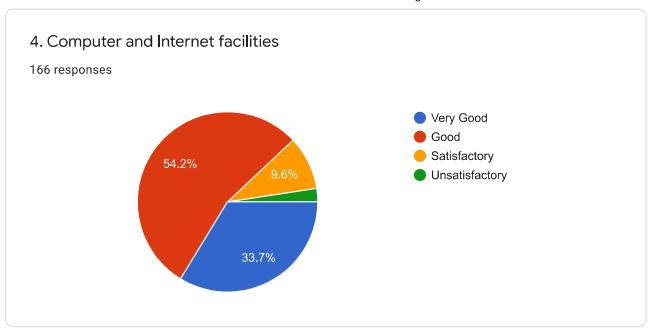


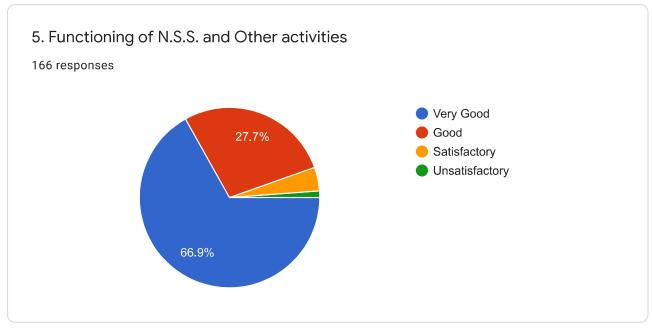


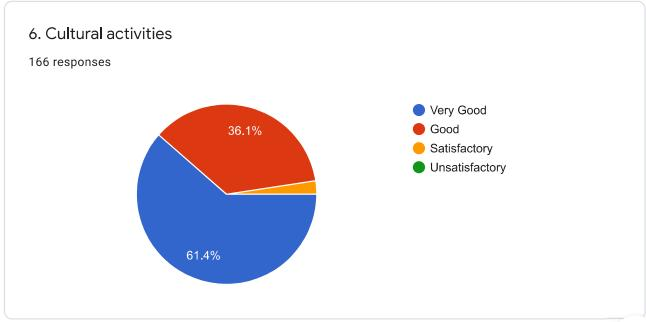




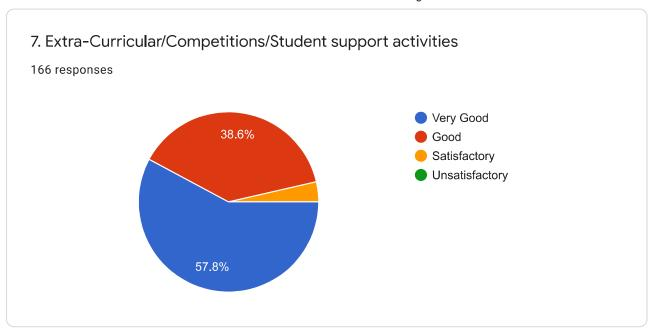


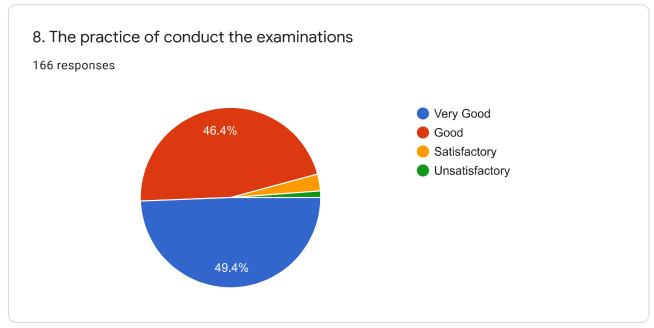


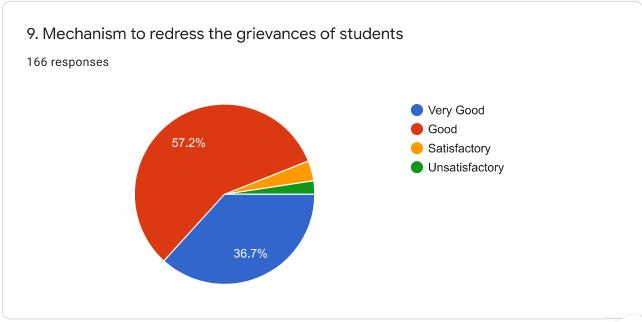




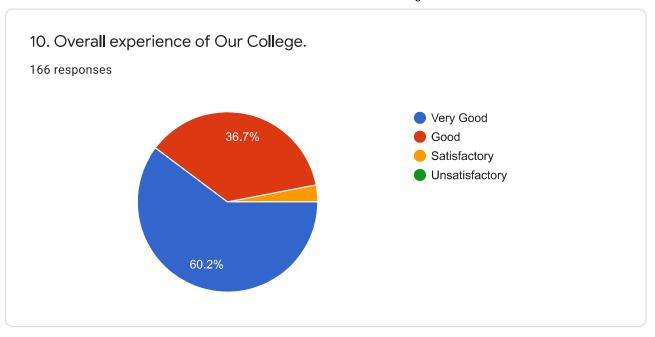


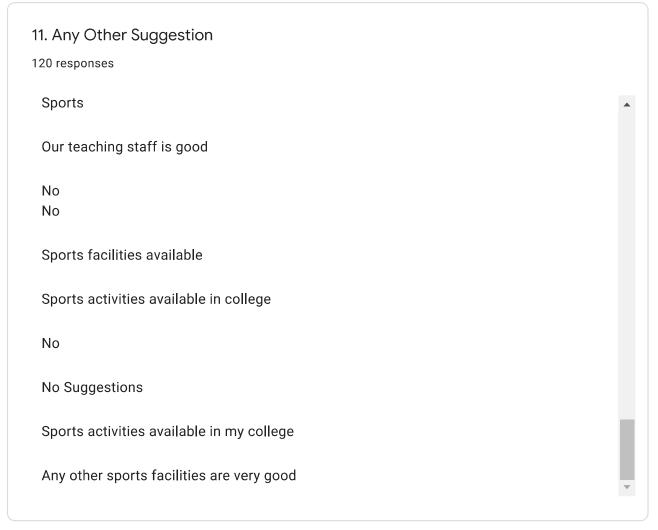














12. Today's Date	
Jul 1999	23
Nov 2000	10
Apr 2001	30
Jun 2019	2
Jan 2020	6 2
Feb 2020	6
May 2020	2
Jun 2020	1     44     2     20     3     6     4     3     5     18     7     2     8     9     22       10     22     11     2     12     2     13     3     14     2     15     2     16     3       18     21
Jul 2020	5
Sep 2020	6 2
Oct 2020	6

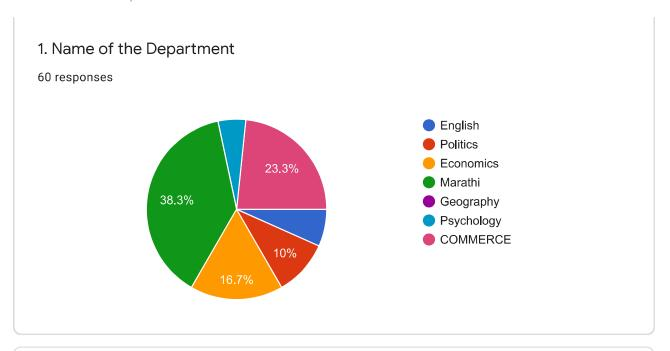


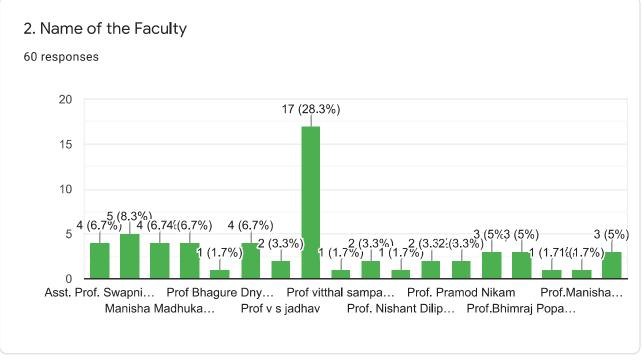
## Feedback from Teachers on Curriculum

60 responses

**Publish analytics** 

### A. Preliminary Information







3. Name of the course taught (Enter only one subject name at a time)

60 responses

Compulsory English

Aadhunik marathi sahity v upyojit marathi

International Economics

Political Theory & Concepts.G-2

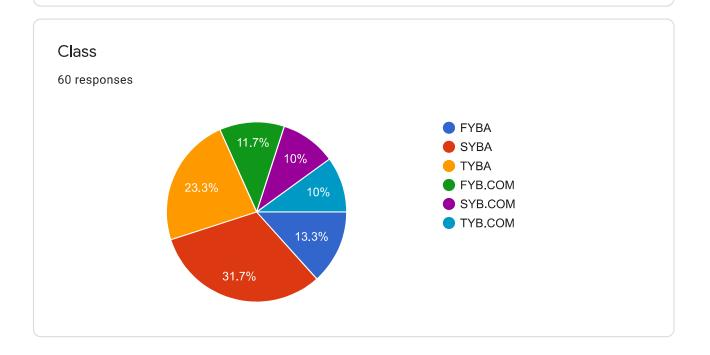
Western Political thought S-1

Political Sociology S-2

Public Administration S-3

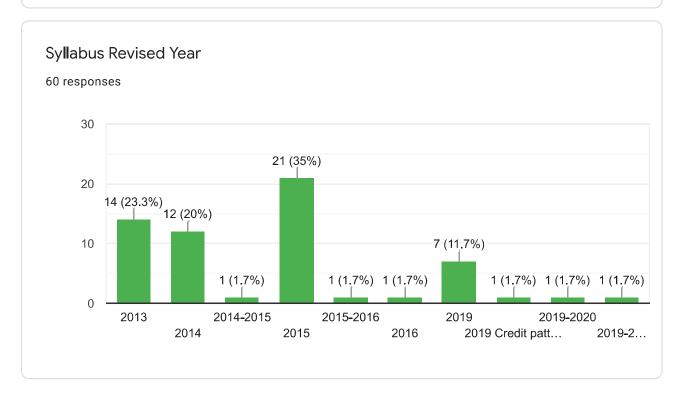
International Politics S-4

Political Ideologies G-3

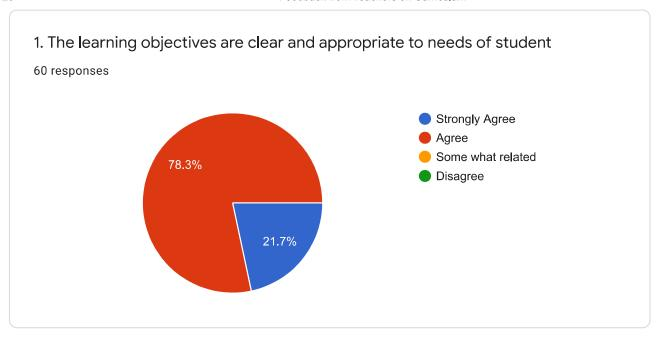


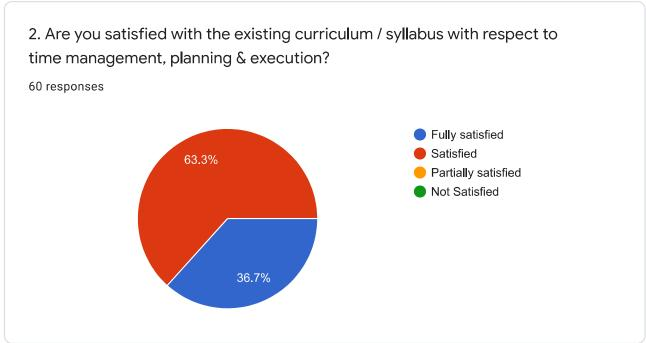


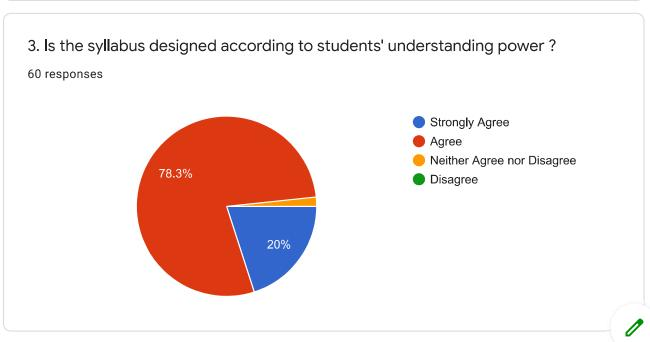
Date	
60 responses	
Mar 2014	16 25 27 30
Mar 2015	15 27
Apr 2015	28 29 30
Mar 2016	18 26 27 28 30
Sep 2017	6 <b>6</b>
Mar 2019	18 2 27 28 2 30
Mar 2020	27 28 4
Apr 2020	20 23 22 3 26 3
	•

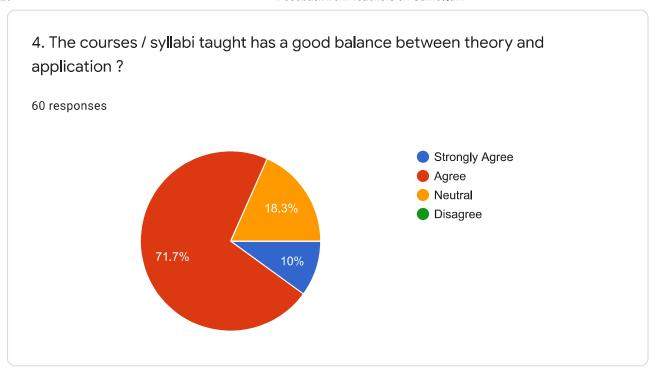


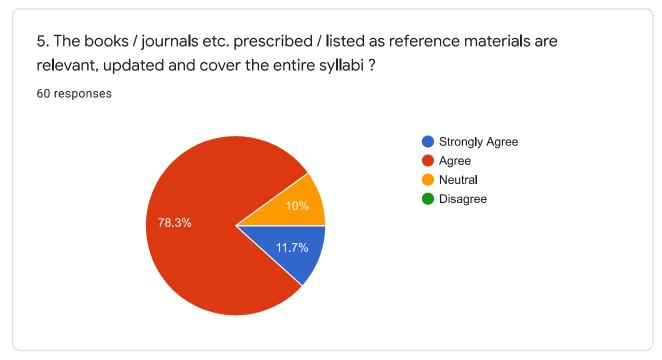








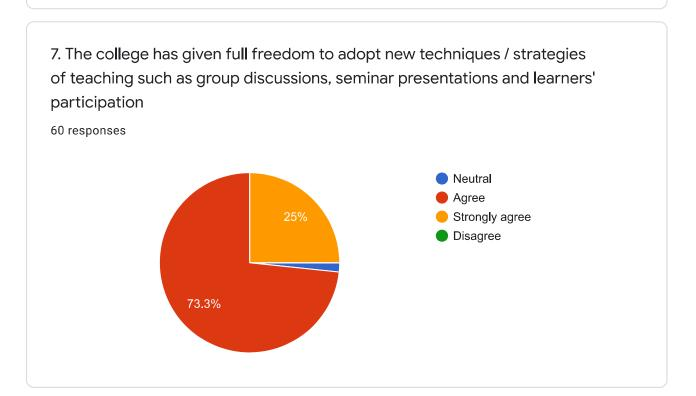




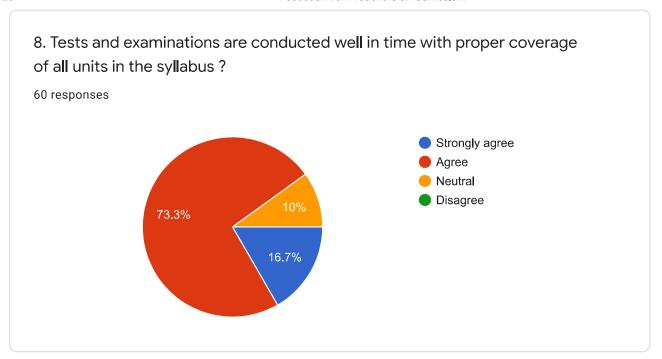


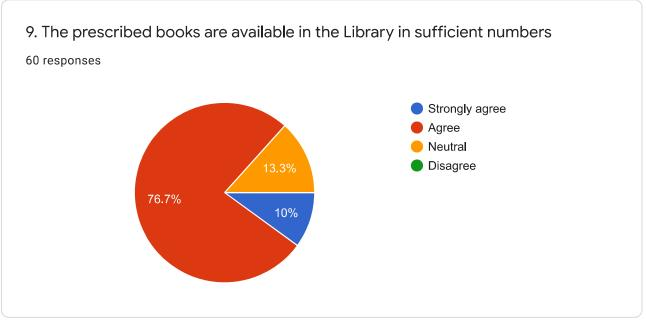
6. The courses / syllabi of the subjects taught have increased my interest, knowledge and perspective in the subject area
60 responses

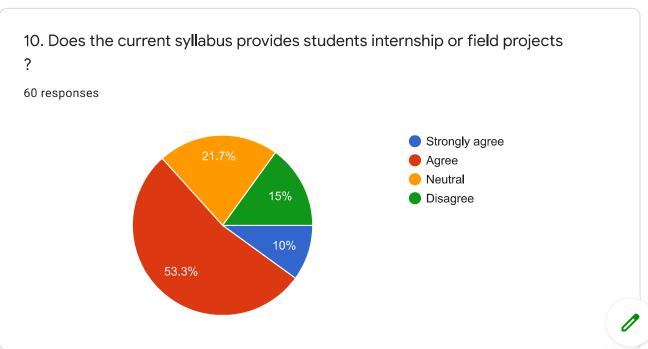
Strongly Agree
Agree
Neutral
Disagree

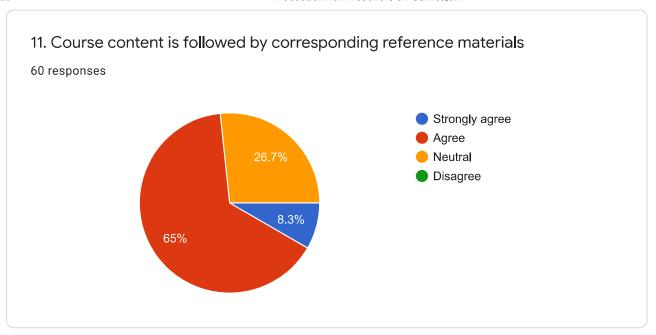


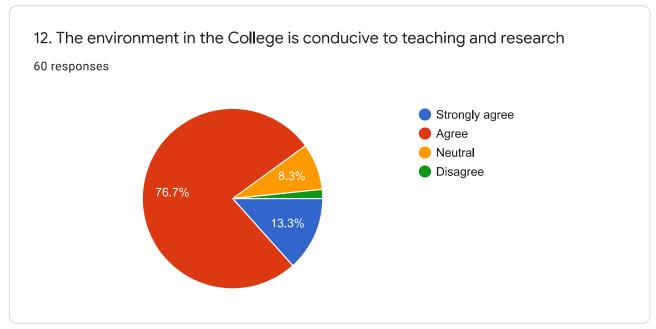


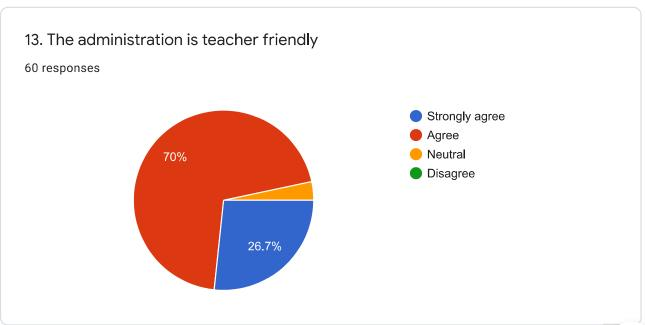




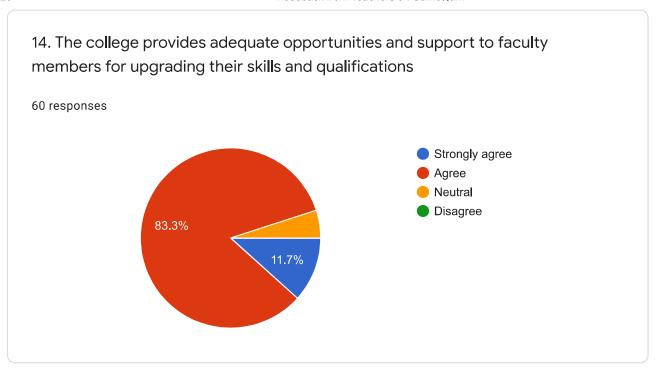


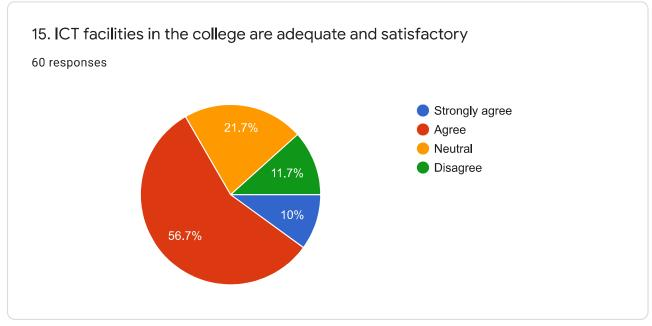














# पालकांचा अभिप्राय/ Parents Feedback

62 responses

**Publish analytics** 

प्राथमिक माहिती / Preliminary Information

### पालकांचे नाव / Name of Parent

62 responses

Dileep Bhikaji Shirsatha

Sanjay Rambhau Pawar

Sonawane Bhima Karbhari

Ravsaheb Shivaji Jadhav

Sahebrao Dattu shinde

Dagu Waman Pawar

Kiran Shankar Bhosale

Salunke Bajirao Kashinath

भालेराव कैलास वामनराव



ਧਟਰਾ	,	Λ	، لہ	ہا لہ		
u cal	/	Δ.	$\sim$	ΠI	<u>'</u>	20

62 responses

vauamomoi

At post pimplnare tal chandwad Nashik

Vadner bhairav tal chandwad Dist Nashik

At post vadner bhairav

At. Post. Kanmandale. Tal \_Chandawad.Dist-Nashik

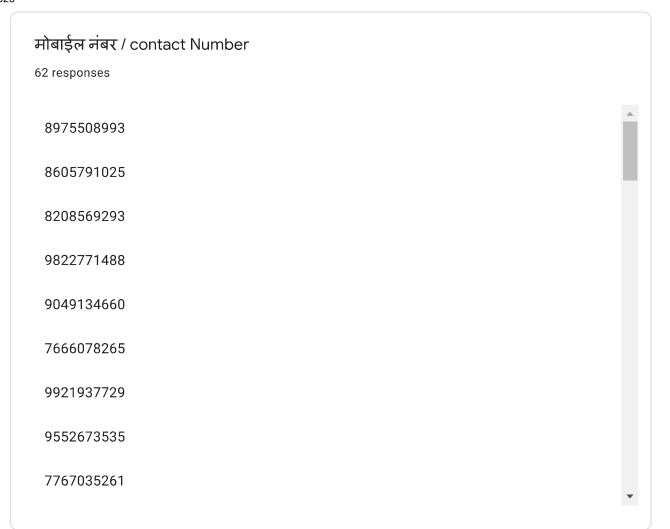
At post pimpalnare Tal -chandwad Dist-Nashik

Vadner bhairav khedgaon road

Vadner bahirao

Vadner Bhirao

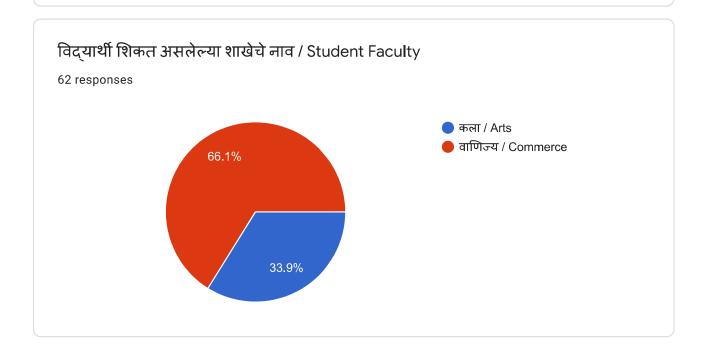




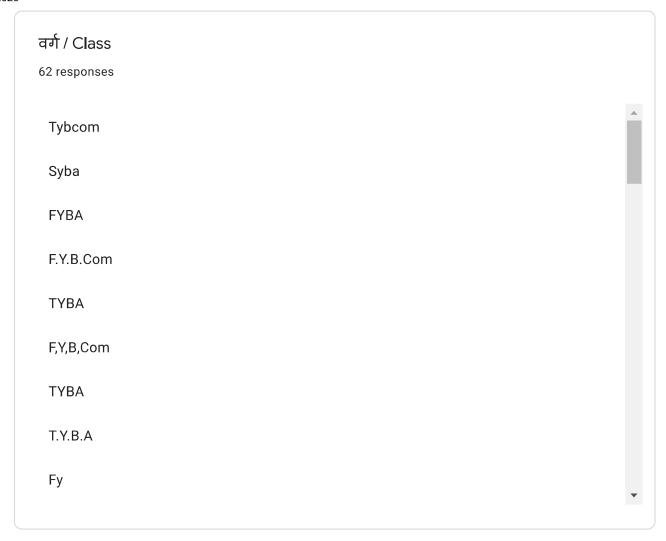


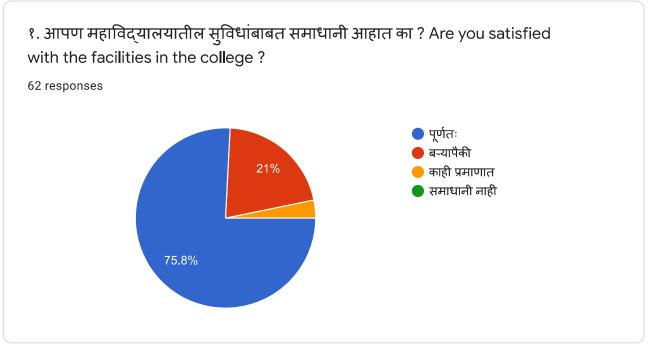
Akash rajendra aher

# पाल्याचे नाव / Name of Student 62 responses Rushikesh Sanjay Pawar Sonawane Jayashri Bhima Dipali Ravsaheb Jadhav Neha Sahebrao Shinde Dhanashree dagu pawar Aniket Kiran Bhosale Salunke Gayatri Bajirao भालेराव शिवानी कैलास

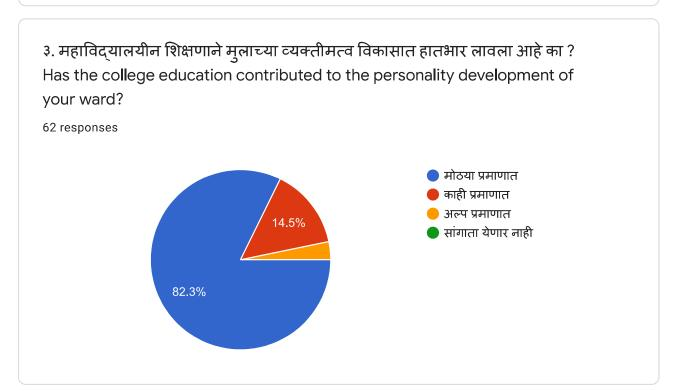




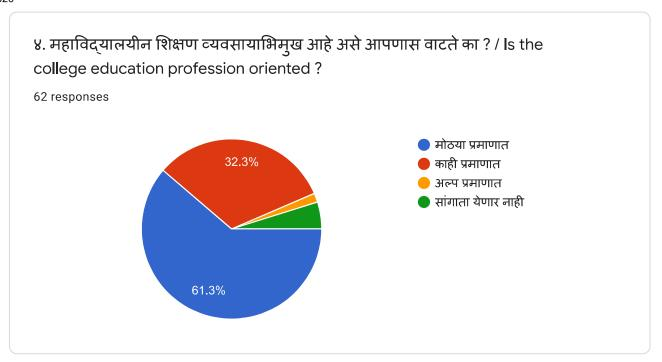


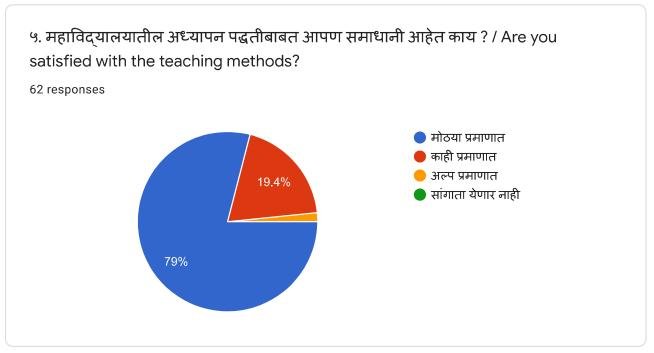




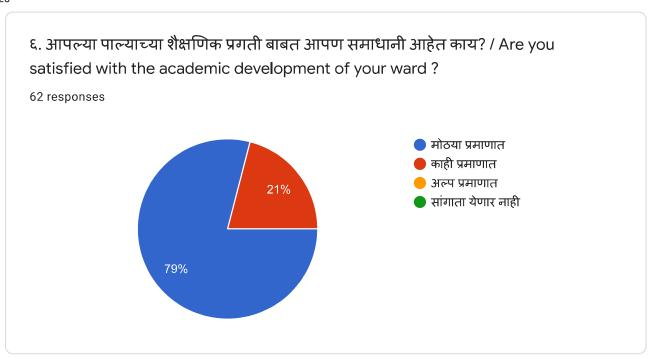


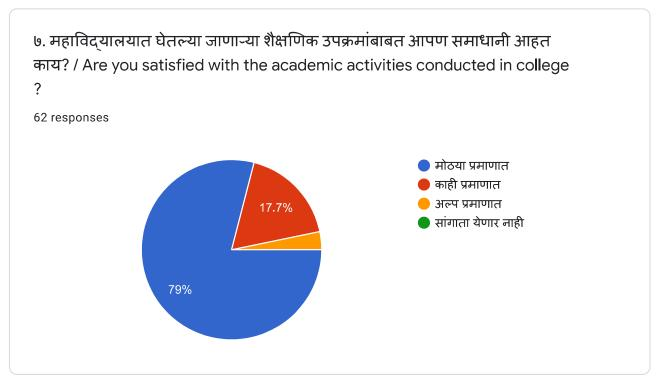






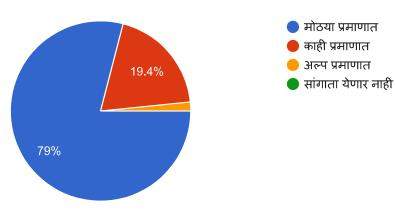








८. महाविद्यालयात होणाऱ्या अंतर्गत परीक्षांबाबत होणाऱ्या मूल्यमापन बाबत आपण समाधानी आहत काय ? / Are you satisfied with the evaluation of internal examinations conducted in college ? 62 responses



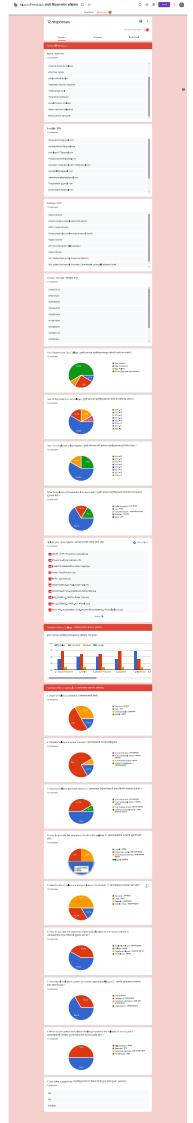
९. महाविद्यालयात होणाऱ्या प्रवेश प्रक्रियेबाबत आपण समाधानी आहत काय ? / Are you satisfied with the Admission process of college ?
62 responses

• मोठ्या प्रमाणात
• काही प्रमाणात
• अल्प प्रमाणात
• सांगाता येणार नाही



१०. महाविद्यालयाच्या विकासासाठी इतर काही सुचना असल्यास / Any other suggestions 43 responses	
40 responses	
Yes	•
nothing	
No because all is write All facility is good	
Comitted to collage.	
पाल्यांच्या सांगण्यावरून सर्व सुविधा कॉलेजमध्ये आहेत फक्त येणाऱ्या पुढील शैशनीक वर्षाकरिता कोरोनाचा प्रभाव असल्याने आरोग्यविषयक सोयी -सुविधा कॉलेजमध्ये उपलध्द करून द्याव्यात .	ı
No anything	
No	
Nothing	~





# Feedback From Employer

5 responses

5 responses

Nilesh vaktr

Bharati hinge

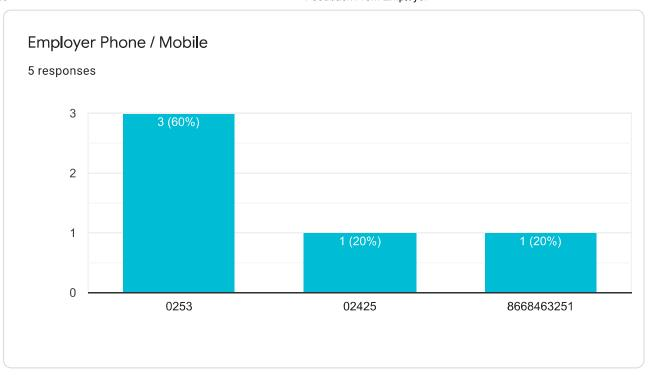
**Publish analytics** 

Name of the Employer

Employers feedback on Design & Review of syllabus

Mvp		
Baste associated		
Forest service		
Vasantrao pawar medi	cal college	
Ganesh wagh		
Name of the Employe	ee	
Name of the Employe	ee	
	ee	
5 responses	ee	





### Employer Email

5 responses

Office@mvp.edu.in

basteassociat@gmail.com

forestbhandardara@rediffmail.com

medicaliffice@yahoo.co.in

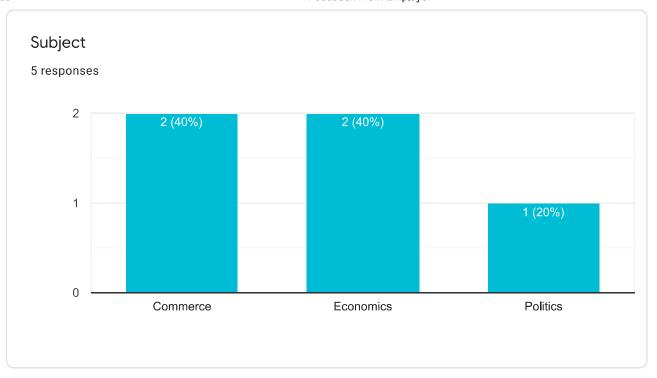
Setuvadner@gmail.com

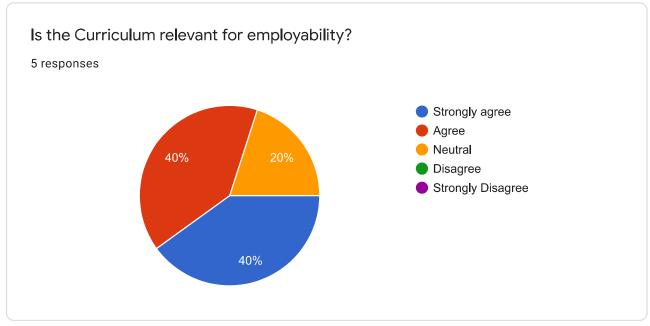
### **Employee Joining Date**

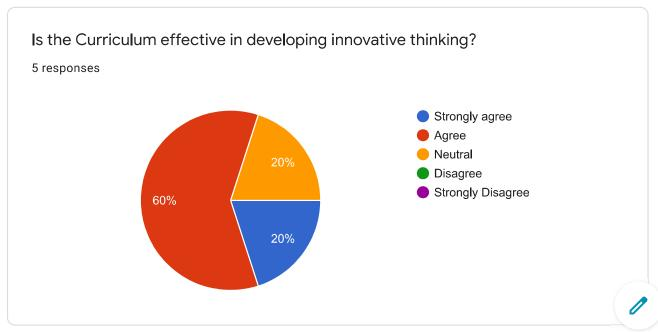
5 responses

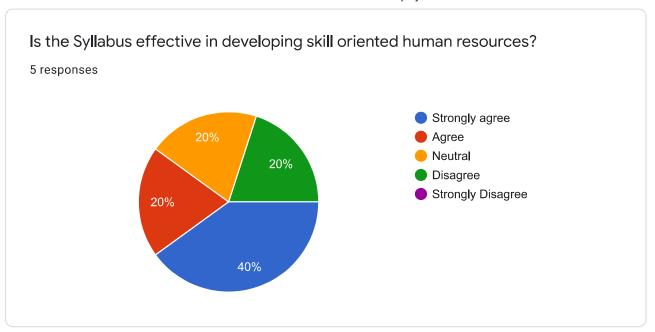
Apr 2015	23
Jun 2018	15
May 2019	23
Jun 2019	4
Jul 2019	19

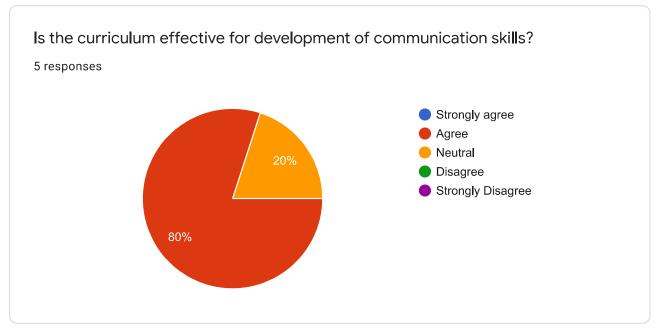


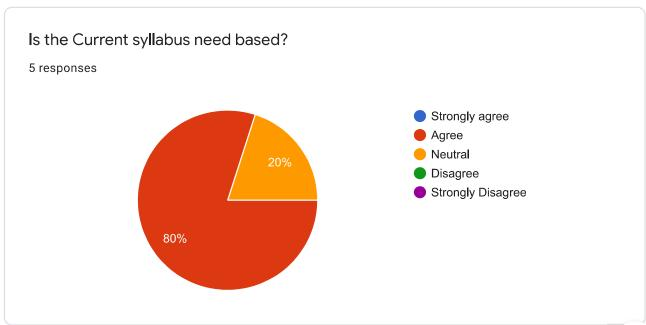




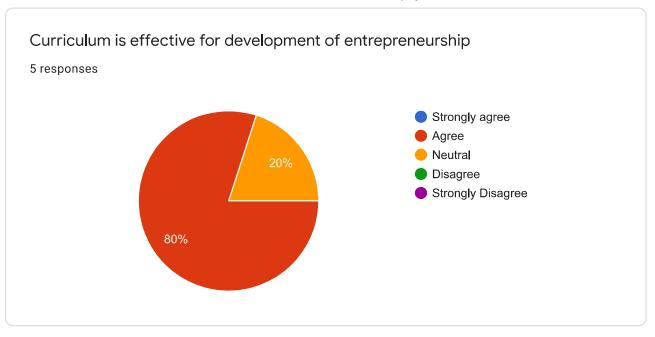















This content is neither created nor endorsed by Google. Report Abuse - Terms of Service - Privacy Policy

Google Forms

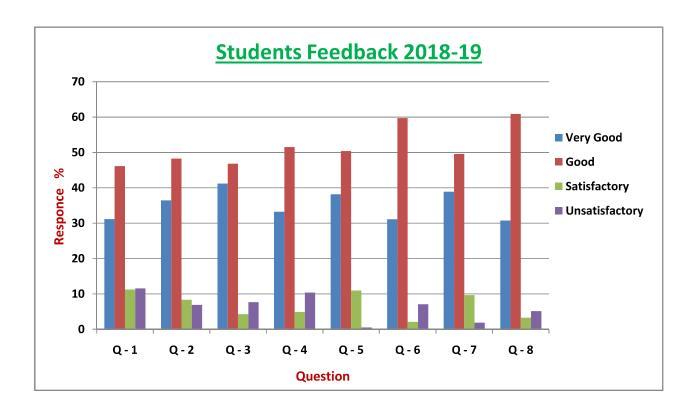


# Report of Analysis of Feedback on Curriculum Collected From Different Stakeholders Academic Year: 2018-2019

### Students Feedback:

The students are the most important stakeholders of Higher Education systems. The interest and participation of students at all levels in both internal quality assurance and external quality assurance have to play a central role. We have collected feedback from our students. We have collect total **193** student's feedback on the syllabus of the various programmes designed by the Savitribai Phule Pune University, Pune.

		Response In %					
Q.	Parameters	Α	В	С	D		
		Very Good	Good	Satisfactory	Unsatisfactory		
1.	Depth of the Course, Content including project work if any	31.13	46.12	11.22	11.53		
2.	Extent of coverage of course	36.45	48.3	8.32	6.93		
3.	Applicability or relevance to real life situation	41.18	46.85	4.29	7.68		
4.	Learning value (in term of knowledge, concepts, manual skills, analytical abilities, & broadening perspectives)	33.2	51.52	4.9	10.38		
5.	Clarity & relevance of textual reading material	38.15	50.38	10.95	0.52		
6.	Relevance of additional source material (Library)	31.12	59.68	2.12	7.08		
7.	Extent of effort required by students	38.9	49.58	9.63	1.89		
8.	Overall rating	30.75	60.88	3.24	5.13		
	Average %	35.11	51.66	6.83	6.39		



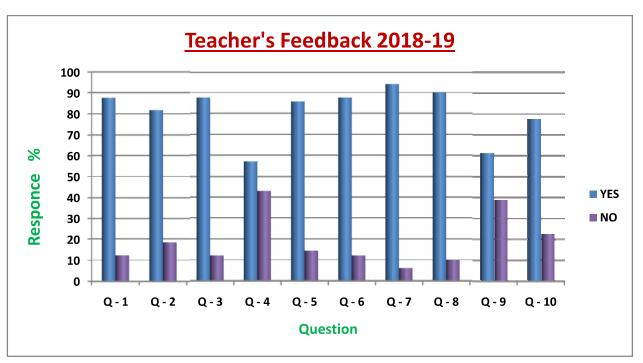
On an average 35.11% students are very good, 51.66% are good, 06.83% are satisfactory and 6.39% are unsatisfactory with the current syllabus of the various programmes designed by the Savitribai Phule Pune University, Pune.

## **Teachers Feedback:**

The college is affiliated to the Savitribai Phule Pune University, Pune and follows the prescribed curriculum. Feedback on curriculum is taken by the respective subject teachers regarding suggestions on improvement of the syllabus. We have collect **49** teachers feedback on the curriculum and analyzed.

			Respon	se In %			
Q.	Parameters YE		YES		YES		0
		Total	%	Total	%		
1.	Does the syllabus reflect current content	43	87.76	6	12.24		
2.	Does the current syllabus is need based	40	81.63	9	18.37		

	Average %		81.02		18.98
10.	Does the syllabus reflects good balance between theory and practical's	38	77.55	11	22.45
9.	Is there a need of review of the syllabus	30	61.22	19	38.78
8.	Does the course contents fulfilled the need of students	44	89.80	5	10.20
7.	Are the books prescribed / listed as reference materials relevant and updated	46	93.88	3	6.12
6.	Is the current syllabus / course content made interest in the subject area	43	87.76	6	12.24
5.	Does the course / programmes of studies carries sufficient number of optional papers	42	85.71	7	14.29
4.	Is the syllabus heavy for the students	28	57.14	21	42.86
3.	Are the programmes outcomes, programmes specific outcomes and course outcomes of the syllabi is well defined	43	87.76	6	12.24



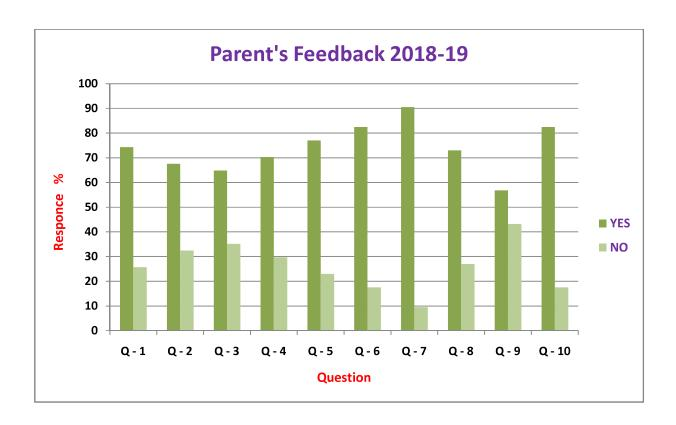
From the above table & diagram it is observed that the 87.76% teacher's rated the syllabus reflects current content & well defined, 81.63% need based. However, 61.22%

teachers rated there is need of review of the syllabus. On an average 81% teachers are satisfied with the current content of the syllabi.

### Parent Feedback:

The online feedback from the parents is collected on the current syllabus of the various programmes and analyzed. We have received total **74** parent's feedback on the current content of the syllabus. Analysis of the total **74** feedback received from the parents is done as follows:

Q.	Parameters	YES		NO	
		Total	%	Total	%
1.	Whether the syllabus of your child having current content	55	74.32	19	25.68
2.	Does the content of the syllabus is heavy for your child	50	67.57	24	32.43
3.	Whether the course curriculum intellectually motivate your child	48	64.86	26	35.14
4.	Was the course curriculum fulfilling your child expectations	52	70.27	22	29.73
5.	Does the course help in developing personality of your child	57	77.03	17	22.97
6.	Were the course is applicable in daily life	61	82.43	13	17.57
7.	Whether the child achieved the course outcomes after completing the courses	67	90.54	7	9.46
8.	Whether study tour or field visits are necessary for enhancing the learning ability of your child	54	72.97	20	27.03
9.	Does the syllabus is relevant to the solution for the local problems	42	56.76	32	43.24
10.	Does the your child gets adequate knowledge from the course	61	82.43	13	17.57
	Average %		73.92		26.08



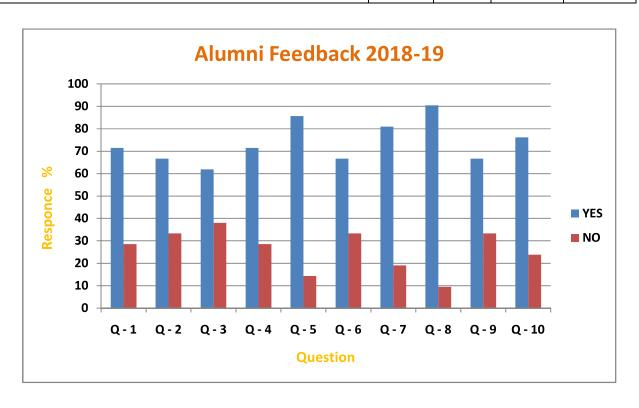
From the above table & daigram it is observed that the on an average 74% parents are satisfied with the current content of the syllabus designed by Savitribai Phule Pune University Pune.

#### Alumni Feedback:

Our alumni are valuable for us. They provide us the inputs regarding improvement in facilities and employability of our students. We appeal our alumni to provide there sincere feedback on curriculum. We have received total **21** alumni online feedback on syllabus designed by Savitribai Phule Pune University Pune. Based on the comments of the alumni, the analysis is done as follows:

		Response In %					
Q.	Q. Parameters		YES		0		
		Total	%	Total	%		
1.	Was the syllabus updated enough	15	71.43	6	28.57		

2.	Was the course content interesting	14	66.67	7	33.33
3.	Did the course curriculum intellectually stimulate you	13	61.90	8	38.10
4.	Was the course curriculum fulfilling your expectations	15	71.43	6	28.57
5.	Does the syllabus create any interest to pursue post graduation / research in the particular subject	18	85.71	3	14.29
6.	Did the subject / course help in developing your personality	14	66.67	7	33.33
7.	Were the subject applicable in your practical / daily life	17	80.95	4	19.05
8.	Were reading material and references regarding curriculum / subject easily found	19	90.48	2	9.52
9.	Was the subject relevance to your job and the future aspirations	14	66.67	7	33.33
10.	Does the syllabi is effective in enhancing team work abilities	16	76.19	5	23.81
	Average %		73.81		26.19

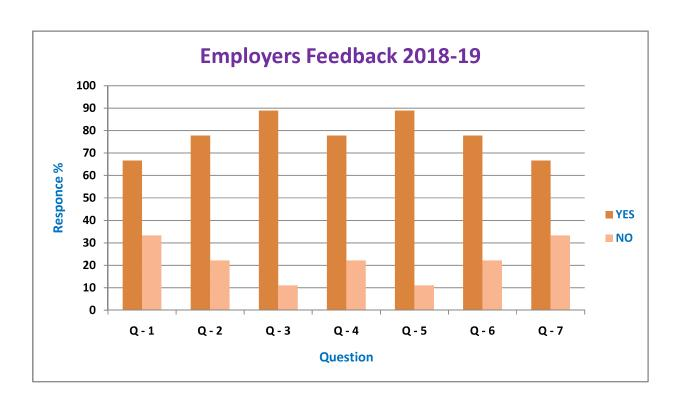


The above table & diagram shows that on an average more than 73% alumni's are satisfied with the current syllabus of the programmes B.A. & B.Com designed by Savitribai Phule Pune University, Pune.

# **Employers Feedback:**

Employer's feedback is collected and analyzed on the syllabus designed by Savitribai Phule Pune University Pune. We have received total **09** employer's online feedback for the current academic year.

			Respons		e In %	
Q.	Parameters	YES		NO		
		Total	%	Total	%	
1.	Was the curriculum followed by the employee relevant for employability?	6	66.67	3	33.33	
2.	Whether the curriculum is effective in developing innovative thinking	7	77.78	2	22.22	
3.	Does the syllabus is effective in developing skill oriented human recourses	8	88.89	1	11.11	
4.	Whether the syllabus is helpful for development of team work abilities	7	77.78	2	22.22	
5.	Does the current syllabus is need based	8	88.89	1	11.11	
6.	Does the syllabus is effective for development of entrepreneurship	7	77.78	2	22.22	
7.	Whether curriculum is effective for development of communication skills	6	66.67	3	33.33	
	Average %		77.78		22.22	



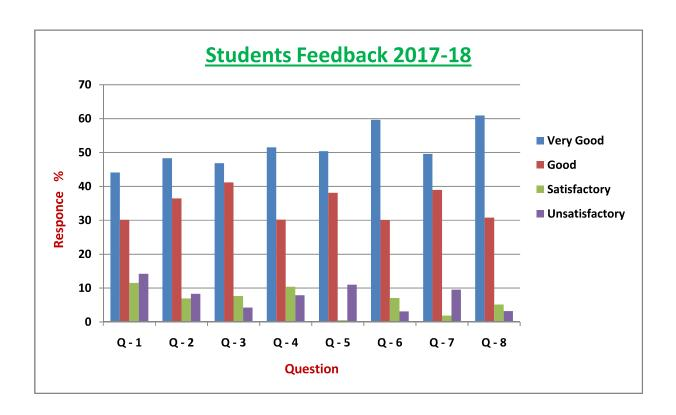
From the above table & diagram it is seen that the 77.78% employer satisfied the syllabus design by Savitribai Phule Pune University, Pune.

# Report of Analysis of Feedback on Curriculum Collected From Different Stakeholders Academic Year: 2017-2018

#### Students Feedback:

The students are the most important stakeholders of Higher Education systems. The interest and participation of students at all levels in both internal quality assurance and external quality assurance have to play a central role. We have collected feedback from our students. A special five point scale feedback form on the curriculum is development. We have collect total **159** student's feedback on the syllabus of the various programmes designed by the Savitribai Phule Pune University, Pune.

		Response In %					
Q.	Parameters	Α	В	С	D		
		Very Good	Good	Satisfactory	Unsatisfactory		
1.	Depth of the Course, Content including project work if any	44.12	30.13	11.53	14.22		
2.	Extent of coverage of course	48.3	36.45	6.93	8.32		
3.	Applicability or relevance to real life situation	46.85	41.18	7.68	4.29		
4.	Learning value (in term of knowledge, concepts, manual skills, analytical abilities, & broadening perspectives)	51.52	30.2	10.38	7.9		
5.	Clarity & relevance of textual reading material	50.38	38.09	0.52	11.01		
6.	Relevance of additional source material (Library)	59.68	30.12	7.08	3.12		
7.	Extent of effort required by students	49.58	38.98	1.89	9.55		
8.	Overall rating	60.88	30.78	5.13	3.21		
	Average %	51.41	34.49	6.39	7.70		



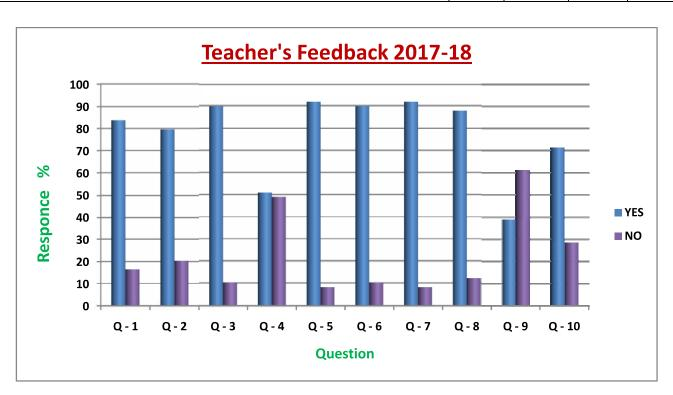
On an average 51.41% students are very good, 34.49% are good, 06.39% are satisfactory and 7.70% are unsatisfactory with the current syllabus of the various programmes designed by the Savitribai Phule Pune University, Pune.

## **Teachers Feedback:**

The college is affiliated to the Savitribai Phule Pune University, Pune and follows the prescribed curriculum. Feedback on curriculum is taken by the respective subject teachers regarding suggestions on improvement of the syllabus. We have collect **49** teachers feedback on the curriculum and analyzed.

			Response In %			
Q.	Parameters	Parameters YES		YES NO		
		Total	%	Total	%	
1.	Does the syllabus reflect current content	41	83.67	8	16.33	
2.	Does the current syllabus is need based	39	79.59	10	20.41	

3.	Are the programmes outcomes, programmes specific outcomes and course outcomes of the syllabi is well defined	44	89.80	5	10.20
4.	Is the syllabus heavy for the students	25	51.02	24	48.98
5.	Does the course / programmes of studies carries sufficient number of optional papers	45	91.84	4	8.16
6.	Is the current syllabus / course content made interest in the subject area	44	89.80	5	10.20
7.	Are the books prescribed / listed as reference materials relevant and updated	45	91.84	4	8.16
8.	Does the course contents fulfilled the need of students	43	87.76	6	12.24
9.	Is there a need of review of the syllabus	19	38.78	30	61.22
10.	Does the syllabus reflects good balance between theory and practical's	35	71.43	14	28.57
	Average %		77.55		22.45

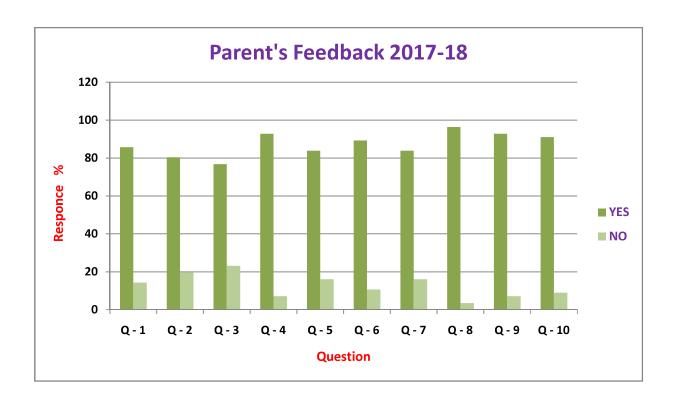


From the above table & daigram it is observed that the more than 83.67% teacher's rated the syllabus reflects current content, 79.59 % need based and 89.80% well defined. However, only 38.78% teachers rated there is need of review of the syllabus. On an average 77.55% teachers are satisfied with the current content of the syllabi.

#### Parent Feedback:

The online feedback from the parents is collected on the current syllabus of the various programmes and analyzed. We have received total **56** parent's feedback on the current content of the syllabus. Analysis of the total **56** feedback received from the parents is done as follows:

			Respons	e In %	
Q.	Parameters	YES		N	0
		Total	%	Total	%
1.	Whether the syllabus of your child having current content	48	85.71	8	14.29
2.	Does the content of the syllabus is heavy for your child	45	80.36	11	19.64
3.	Whether the course curriculum intellectually motivate your child	43	76.79	13	23.21
4.	Was the course curriculum fulfilling your child expectations	52	92.86	4	7.14
5.	Does the course help in developing personality of your child	47	83.93	9	16.07
6.	Were the course is applicable in daily life	50	89.29	6	10.71
7.	Whether the child achieved the course outcomes after completing the courses	47	83.93	9	16.07
8.	Whether study tour or field visits are necessary for enhancing the learning ability of your child	54	96.43	2	3.57
9.	Does the syllabus is relevant to the solution for the local problems	52	92.86	4	7.14
10.	Does the your child gets adequate knowledge from course	51	91.07	5	8.93
	Average %		87.32		12.68



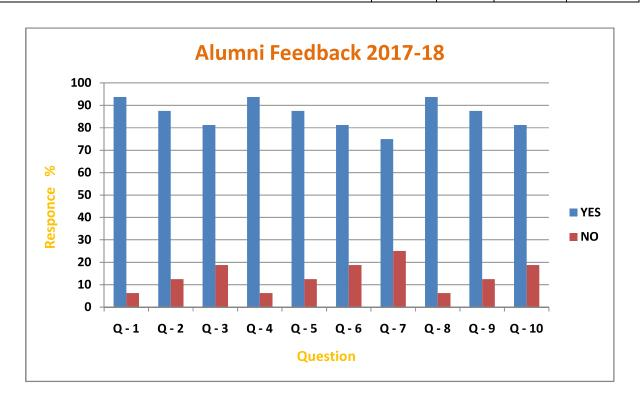
From the above table & diagram it is observed that the on an average 87 % parents are satisfied with the current content of the syllabus designed by Savitribai Phule Pune University Pune.

#### Alumni Feedback:

Our alumni are valuable for us. They provide us the inputs regarding improvement in facilities and employability of our students. We appeal our alumni to provide there sincere feedback on curriculum. We have received total **16** alumni online feedback on syllabus designed by Savitribai Phule Pune University Pune. Based on the comments of the alumni, the analysis is done as follows:

		Response In %					
Q.	Parameters	YES		N	0		
		Total	%	Total	%		
1.	Was the syllabus updated enough	15	93.75	1	6.25		

2.	Was the course content interesting	14	87.5	2	12.5
3.	Did the course curriculum intellectually stimulate you	13	81.25	3	18.75
4.	Was the course curriculum fulfilling your expectations	15	93.75	1	6.25
5.	Does the syllabus create any interest to pursue post graduation / research in the particular subject	14	87.5	2	12.5
6.	Did the subject / course help in developing your personality	13	81.25	3	18.75
7.	Were the subject applicable in your practical / daily life	12	75	4	25
8.	Were reading material and references regarding curriculum / subject easily found	15	93.75	1	6.25
9.	Was the subject relevance to your job and the future aspirations	14	87.5	2	12.5
10.	Does the syllabi is effective in enhancing team work abilities	13	81.25	3	18.75
	Average %		86.25		13.75

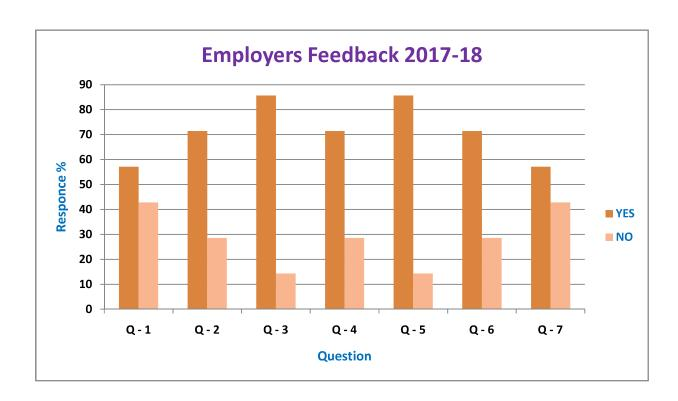


The above table & diagram shows that on an average more than 86% alumni's are satisfied with the current syllabus of the programmes B.A. & B.Com designed by Savitribai Phule Pune University, Pune.

# **Employers Feedback:**

Employer's feedback is collected and analyzed on the syllabus designed by Savitribai Phule Pune University Pune. We have received total **07** employer's online feedback for the current academic year.

			Respons	e In %	In %	
Q.	Parameters	YES		N	0	
		Total	%	Total	%	
1.	Was the curriculum followed by the employee relevant for employability?	4	57.14	3	42.86	
2.	Whether the curriculum is effective in developing innovative thinking	5	71.43	2	28.57	
3.	Does the syllabus is effective in developing skill oriented human recourses	6	85.71	1	14.29	
4.	Whether the syllabus is helpful for development of team work abilities	5	71.43	2	28.57	
5.	Does the current syllabus is need based	6	85.71	1	14.29	
6.	Does the syllabus is effective for development of entrepreneurship	5	71.43	2	28.57	
7.	Whether curriculum is effective for development of communication skills	4	57.14	3	42.86	
	Average %		71.43		28.57	



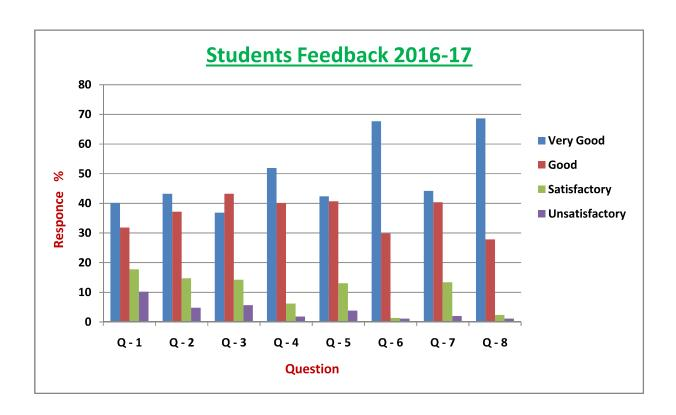
From the above table it is seen that the 71.43% employer satisfied the syllabus design by Savitribai Phule Pune University, Pune.

# Report of Analysis of Feedback on Curriculum Collected From Different Stakeholders Academic Year: 2016-2017

#### Students Feedback:

The students are the most important stakeholders of Higher Education systems. The interest and participation of students at all levels in both internal quality assurance and external quality assurance have to play a central role. We have collected feedback from our students. A special five point scale feedback form on the curriculum is development. We have collect total **116** student's feedback on the syllabus of the various programmes designed by the Savitribai Phule Pune University, Pune.

		Response In %						
Q.	Parameters	Α	В	С	D			
		Very Good	Good	Satisfactory	Unsatisfactory			
1.	Depth of the Course, Content including project work if any	40.20	31.83	17.76	10.21			
2.	Extent of coverage of course	43.22	37.18	14.75	04.85			
3.	Applicability or relevance to real life situation	36.85	43.22	14.24	05.69			
4.	Learning value (in term of knowledge, concepts, manual skills, analytical abilities, & broadening perspectives)	51.88	40.08	06.20	01.84			
5.	Clarity & relevance of textual reading material	42.38	40.70	13.07	03.85			
6.	Relevance of additional source material (Library)	67.66	29.82	01.35	01.17			
7.	Extent of effort required by students	44.22	40.37	13.40	02.01			
8.	Overall rating	68.66	27.82	02.35	01.17			
	Average %	49.38	36.38	10.39	3.85			



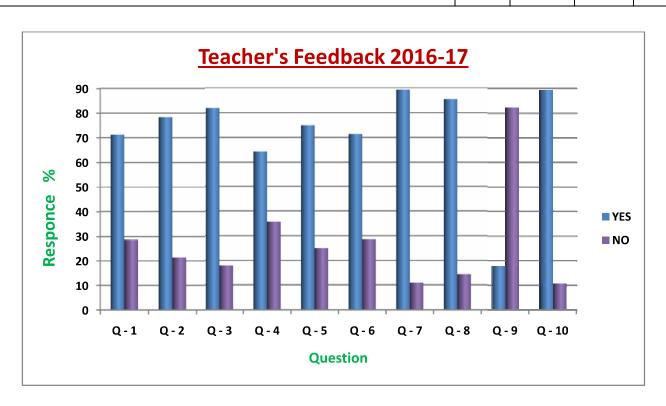
On an average 49.38% students are very good, 36.75% are good, 10.39% are satisfactory and 3.85% are unsatisfactory with the current syllabus of the various programmes designed by the Savitribai Phule Pune University, Pune.

## **Teachers Feedback:**

The college is affiliated to the Savitribai Phule Pune University, Pune and follows the prescribed curriculum. Feedback on curriculum is taken by the respective subject teachers regarding suggestions on improvement of the syllabus. We have collect **28** teachers feedback on the curriculum and analyzed.

			Response In %		
Q.	Parameters	YES		NO	
		Total	%	Total	%
1.	Does the syllabus reflect current content	20	71.43	08	28.57
2.	Does the current syllabus is need based	22	78.57	06	21.43

	Average %		72.50		27.50
10.	Does the syllabus reflects good balance between theory and practical's	25	89.29	03	10.71
9.	Is there a need of review of the syllabus	5	17.86	23	82.14
8.	Does the course contents fulfilled the need of students	24	85.71	04	14.29
7.	Are the books prescribed / listed as reference materials relevant and updated	25	89.29	03	10.71
6.	Is the current syllabus / course content made interest in the subject area	20	71.43	08	28.57
5.	Does the course / programmes of studies carries sufficient number of optional papers	21	75.00	07	25.00
4.	Is the syllabus heavy for the students	18	64.29	10	35.71
3.	Are the programmes outcomes, programmes specific outcomes and course outcomes of the syllabi is well defined	23	82.14	05	17.86

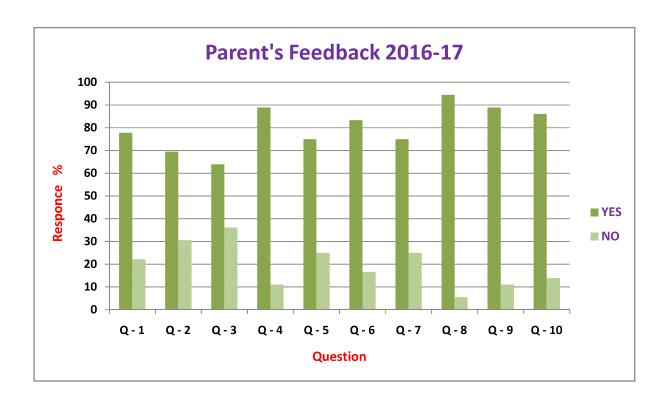


From the above table & diagram it is observed that the more than 71% teacher's rated the syllabus reflects current content, 78 % need based and 82.14% well defined. However, only 17.86% teachers rated there is need of review of the syllabus. On an average 72.50% teachers are satisfied with the current content of the syllabi.

#### Parent Feedback:

The online feedback from the parents is collected on the current syllabus of the various programmes and analyzed. We have received total **36** parent's feedback on the current content of the syllabus. Analysis of the total **36** feedback received from the parents is done as follows:

	Respo				
Q.	Parameters	YES		N	0
		Total	%	Total	%
1.	Whether the syllabus of your child having current content	28	77.78	08	22.22
2.	Does the content of the syllabus is heavy for your child	25	69.44	11	30.56
3.	Whether the course curriculum intellectually motivate your child	23	63.89	13	36.11
4.	Was the course curriculum fulfilling your child expectations	32	88.89	04	11.11
5.	Does the course help in developing personality of your child	27	75.00	09	25.00
6.	Were the course is applicable in daily life	30	83.33	06	16.67
7.	Whether the child achieved the course outcomes after completing the courses	27	75.00	09	25.00
8.	Whether study tour or field visits are necessary for enhancing the learning ability of your child	34	94.44	02	5.56
9.	Does the syllabus is relevant to the solution for the local problems	32	88.89	04	11.11
10.	Does the your child gets adequate knowledge from the course	31	86.11	05	13.89
	Average %		80.28		19.72



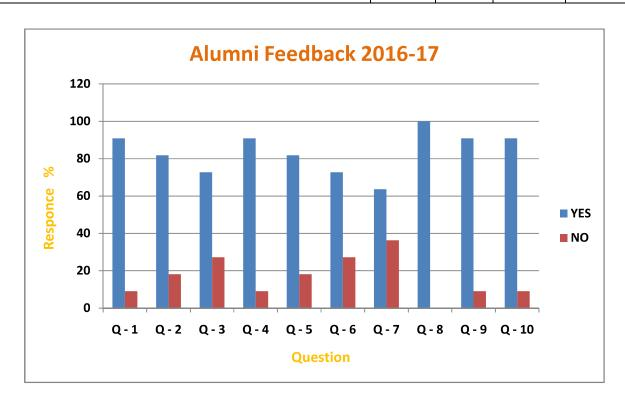
From the above table & daigram it is observed that the on an average 80 % parents are satisfied with the current content of the syllabus designed by Savitribai Phule Pune University Pune.

#### Alumni Feedback:

Our alumni are valuable for us. They provide us the inputs regarding improvement in facilities and employability of our students. We appeal our alumni to provide there sincere feedback on curriculum. We have received total **11** alumni online feedback on syllabus designed by Savitribai Phule Pune University Pune. Based on the comments of the alumni, the analysis is done as follows:

			Respo	onse In %	
Q.	Parameters	YE	S	NO	
		Total	%	Total	%
1.	Was the syllabus updated enough	10	90.91	01	09.09

2.	Was the course content interesting	09	81.82	02	18.18
3.	Did the course curriculum intellectually stimulate you	08	72.73	03	27.27
4.	Was the course curriculum fulfilling your expectations	10	90.91	01	09.09
5.	Does the syllabus create any interest to pursue post graduation / research in the particular subject	09	81.82	02	18.18
6.	Did the subject / course help in developing your personality	08	72.73	03	27.27
7.	Were the subject applicable in your practical / daily life	07	63.64	04	36.36
8.	Were reading material and references regarding curriculum / subject easily found	11	100.00	00	00.00
9.	Was the subject relevance to your job and the future aspirations	10	90.91	01	09.09
10.	Does the syllabi is effective in enhancing team work abilities	10	90.91	01	09.09
	Average %		83.64		16.36

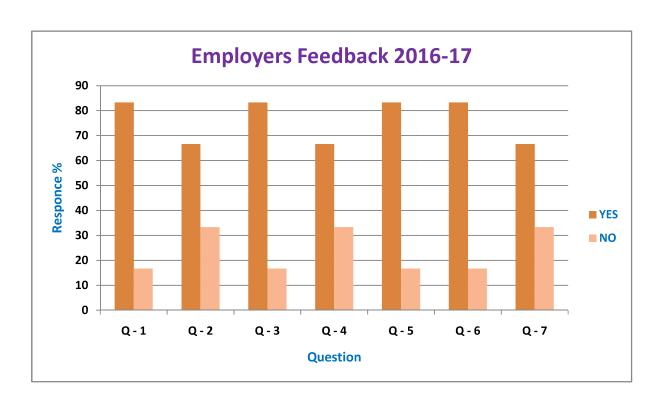


The above table & diagram shows that on an average more than 83% alumni's are satisfied with the current syllabus of the programmes B.A. & B.Com designed by Savitribai Phule Pune University, Pune.

# **Employers Feedback:**

Employer's feedback is collected and analyzed on the syllabus designed by Savitribai Phule Pune University Pune. We have received total **06** employer's online feedback for the current academic year.

			Respons	se In %	
Q.	Parameters	YES		N	0
		Total	%	Total	%
1.	Was the curriculum followed by the employee relevant for employability?	05	83.33	01	16.67
2.	Whether the curriculum is effective in developing innovative thinking	04	66.67	02	33.33
3.	Does the syllabus is effective in developing skill oriented human recourses	05	83.33	01	16.67
4.	Whether the syllabus is helpful for development of team work abilities	04	66.67	02	33.33
5.	Does the current syllabus is need based	05	83.33	01	16.67
6.	Does the syllabus is effective for development of entrepreneurship	05	83.33	01	16.67
7.	Whether curriculum is effective for development of communication skills	04	66.67	02	33.33
	Average %		76.19		23.81



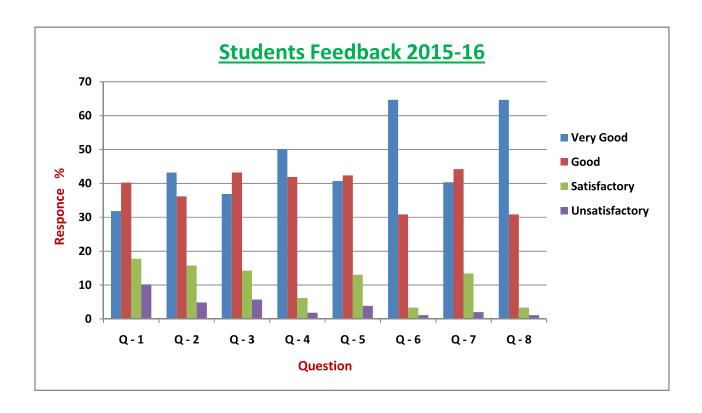
From the above table & diagram it is seen that the 76.19% employer satisfied the syllabus design by Savitribai Phule Pune University, Pune.

# Report of Analysis of Feedback on Curriculum Collected From Different Stakeholders Academic Year: 2015-2016

#### Students Feedback:

The students are the most important stakeholders of Higher Education systems. The interest and participation of students at all levels in both internal quality assurance and external quality assurance have to play a central role. We have collected feedback from our students. A special five point scale feedback form on the curriculum is development. We have collect total **136** student's feedback on the syllabus of the various programmes designed by the Savitribai Phule Pune University, Pune.

		Response In %					
Q.	Parameters	Α	В	С	D		
		Very Good	Good	Satisfactory	Unsatisfactory		
1.	Depth of the Course, Content including project work if any	31.83	40.20	17.76	10.21		
2.	Extent of coverage of course	43.22	36.18	15.75	04.85		
3.	Applicability or relevance to real life situation	36.85	43.22	14.24	05.69		
4.	Learning value (in term of knowledge, concepts, manual skills, analytical abilities, & broadening perspectives)	50.08	41.88	06.20	01.84		
5.	Clarity & relevance of textual reading material	40.70	42.38	13.07	03.85		
6.	Relevance of additional source material (Library)	64.66	30.82	03.35	01.17		
7.	Extent of effort required by students	40.37	44.22	13.40	02.01		
8.	Overall rating	64.66	30.82	03.35	01.17		
	Average %	46.55	38.72	10.89	3.85		



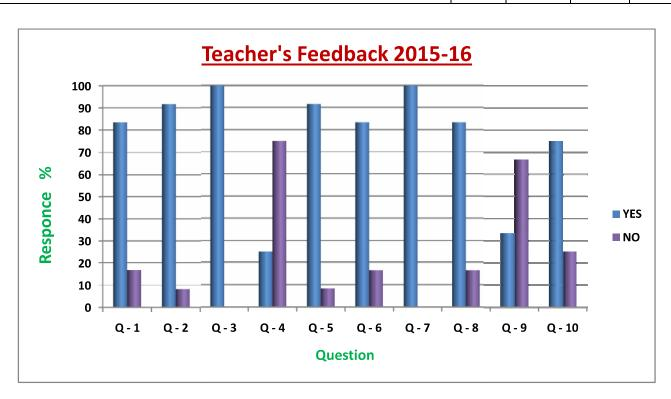
On an average 46.55% students are very good, 38.72% are good, 10.89% are satisfactory and 3.85% are unsatisfactory with the current syllabus of the various programmes designed by the Savitribai Phule Pune University, Pune.

## **Teachers Feedback:**

The college is affiliated to the Savitribai Phule Pune University, Pune and follows the prescribed curriculum. Feedback on curriculum is taken by the respective subject teachers regarding suggestions on improvement of the syllabus. We have collect **12** teachers feedback on the curriculum and analyzed.

		Response In %			
Q.	Parameters	YES		NO	
		Total	%	Total	%
1.	Does the syllabus reflect current content	10	83.33	02	16.67
2.	Does the current syllabus is need based	11	91.67	01	8.33

	Average %		76.67		23.33
10.	Does the syllabus reflects good balance between theory and practical's	09	75.00	03	25.00
9.	Is there a need of review of the syllabus	04	33.33	08	66.67
8.	Does the course contents fulfilled the need of students	10	83.33	02	16.67
7.	Are the books prescribed / listed as reference materials relevant and updated	12	100.00	00	0.00
6.	Is the current syllabus / course content made interest in the subject area	10	83.33	02	16.67
5.	Does the course / programmes of studies carries sufficient number of optional papers	11	91.67	01	8.33
4.	Is the syllabus heavy for the students	03	25.00	09	75.00
3.	Are the programmes outcomes, programmes specific outcomes and course outcomes of the syllabi is well defined	12	100.00	00	0.00

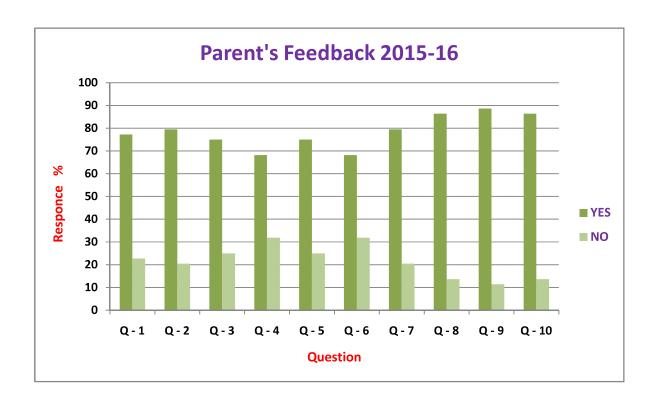


From the above table & diagram it is observed that the more than 83 % teacher's rated the syllabus reflects current content, 91.67 % need based and well defined. However, 33.33 % teachers rated there is need of review of the syllabus. On an average more than 76.67 % teachers are satisfied with the current content of the syllabi.

#### Parent Feedback:

The online feedback from the parents is collected on the current syllabus of the various programmes and analyzed. We have received total **44** parent's feedback on the current content of the syllabus. Analysis of the total **44** feedback received from the parents is done as follows:

		Response In %				
Q.	Parameters	YES		NO		
		Total	%	Total	%	
1.	Whether the syllabus of your child having current content	34	77.27	10	22.73	
2.	Does the content of the syllabus is heavy for your child	35	79.55	09	20.45	
3.	Whether the course curriculum intellectually motivate your child	33	75.00	11	25.00	
4.	Was the course curriculum fulfilling your child expectations	30	68.18	14	31.82	
5.	Does the course help in developing personality of your child	33	75.00	11	25.00	
6.	Were the course is applicable in daily life	30	68.18	14	31.82	
7.	Whether the child achieved the course outcomes after completing the courses	35	79.55	09	20.45	
8.	Whether study tour or field visits are necessary for enhancing the learning ability of your child	38	86.36	06	13.64	
9.	Does the syllabus is relevant to the solution for the local problems	39	88.64	05	11.36	
10.	Does the your child gets adequate knowledge from the course	38	86.36	06	13.64	
	Average %		78.41		21.59	



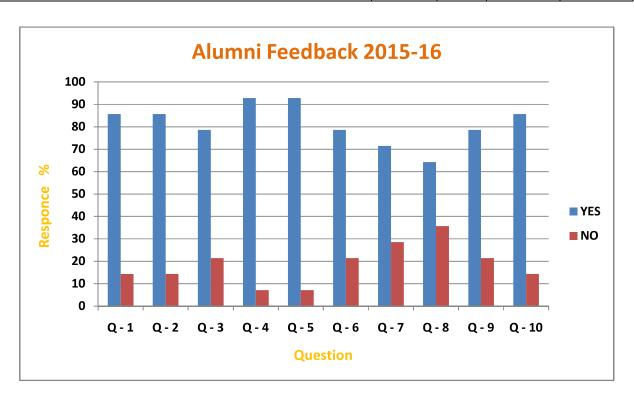
From the above table & diagram it is observed that the on an average 78 % parents are satisfied with the current content of the syllabus designed by Savitribai Phule Pune University Pune.

#### Alumni Feedback:

Our alumni are valuable for us. They provide us the inputs regarding improvement in facilities and employability of our students. We appeal our alumni to provide there sincere feedback on curriculum. We have received total **14** alumni online feedback on syllabus designed by Savitribai Phule Pune University Pune. Based on the comments of the alumni, the analysis is done as follows:

	Parameters	Response In %				
Q.		YES		NO		
		Total	%	Total	%	
1.	Was the syllabus updated enough	12	85.71	2	14.29	
2.	Was the course content interesting	12	85.71	2	14.29	

	Average %		81.43		18.57
10.	Does the syllabi is effective in enhancing team work abilities	12	85.71	2	14.29
9.	Was the subject relevance to your job and the future aspirations	11	78.57	3	21.43
8.	Were reading material and references regarding curriculum / subject easily found	9	64.29	5	35.71
7.	Were the subject applicable in your practical / daily life	10	71.43	4	28.57
6.	Did the subject / course help in developing your personality	11	78.57	3	21.43
5.	Does the syllabus create any interest to pursue post graduation / research in the particular subject	13	92.86	1	7.14
4.	Was the course curriculum fulfilling your expectations	13	92.86	1	7.14
3.	Did the course curriculum intellectually stimulate you	11	78.57	3	21.43

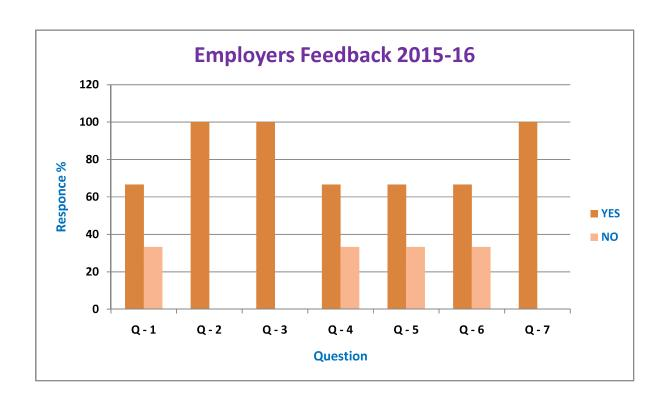


The above table shows that on an average more than 81% alumni's are satisfied with the current syllabus of the programmes B.A. & B.Com designed by Savitribai Phule Pune University, Pune.

# **Employers Feedback:**

Employer's feedback is collected and analyzed on the syllabus designed by Savitribai Phule Pune University Pune. We have received total **03** employer's online feedback for the current academic year.

	Parameters	Response In %					
Q.		YES		NO			
		Total	%	Total	%		
1.	Was the curriculum followed by the employee relevant for employability?	2	66.67	1	33.33		
2.	Whether the curriculum is effective in developing innovative thinking	3	100.00	0	0.00		
3.	Does the syllabus is effective in developing skill oriented human recourses	3	100.00	0	0.00		
4.	Whether the syllabus is helpful for development of team work abilities	2	66.67	1	33.33		
5.	Does the current syllabus is need based	2	66.67	1	33.33		
6.	Does the syllabus is effective for development of entrepreneurship	2	66.67	1	33.33		
7.	Whether curriculum is effective for development of communication skills	3	100.00	0	0.00		
	Average %		80.95		19.05		



From the above table & diagram it is seen that the 100% employer say that the curriculum is effective for development of communication skills and developing innovation. More than 66 % employers rated that the curriculum is need based & developing entrepreneurship. In an average 81 % employer satisfied the syllabus design by Savitribai Phule Pune University, Pune.